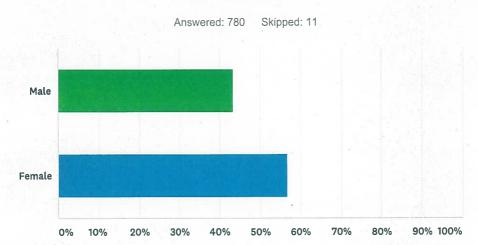


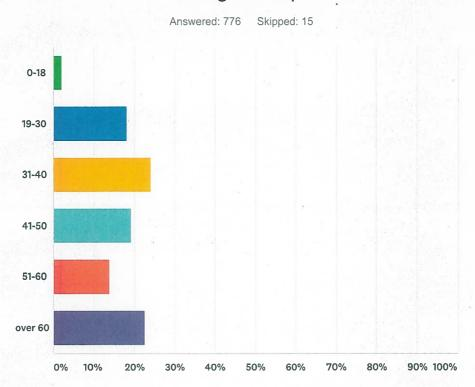
# PENDLE LEISURE CENTRE REDEVELOPMENT CONSULTATION JANUARY 2018

### Q1 Gender



ANSWER CHOICES	RESPONSES
Male	43.33% 338
Female	56.67% 442
TOTAL	780

### Q2 Age Group



0-18     2.19%     17       19-30     18.17%     141       31-40     23.97%     186       41-50     19.20%     149       51-60     13.79%     107       over 60     22.68%     176		
19-30 18.17% 141 31-40 23.97% 186 41-50 19.20% 149 51-60 13.79% 107 over 60	ANSWER CHOICES	RESPONSES
19-30 31-40 23.97% 186 41-50 19.20% 149 51-60 13.79% 107 over 60	0-18	2.19%
19.20% 149 51-60 13.79% 107 over 60 22.68% 176	19-30	18.17%
51-60 13.79% 107 over 60 22.68% 176	31-40	23.97%
over 60 22.68% 176	41-50	19.20%
over ou	51-60	13.79%
TOTAL 776	over 60	22.68%
	TOTAL	77

### Q3 PostCode

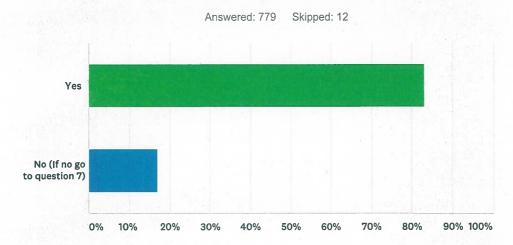
Answered: 736 Skipped: 55

### **APPENDIX 1**

### Breakdown of PostCodes

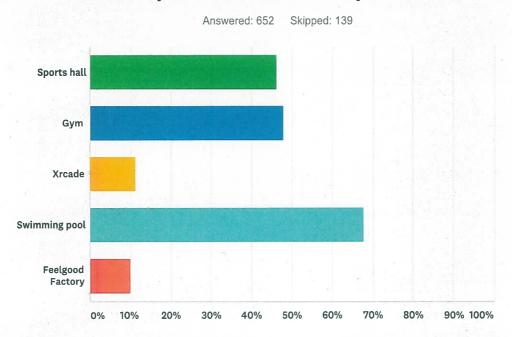
BB1 BB4 BB5 BB6 BB7 BB8 BB9 BB10 BB11 BB12 BB14 BB18 BD16 BD20 BD22 BD23 FY1 M7	1 3 2 1 3 356 218 31 7 36 1 59 1 2 5 4 1
FY1	1
M7	1
PR4	1
Sk12	1
WN2	1
WN4	1
TOTAL	736

### Q4 Are you a user of Pendle Leisure Centre?



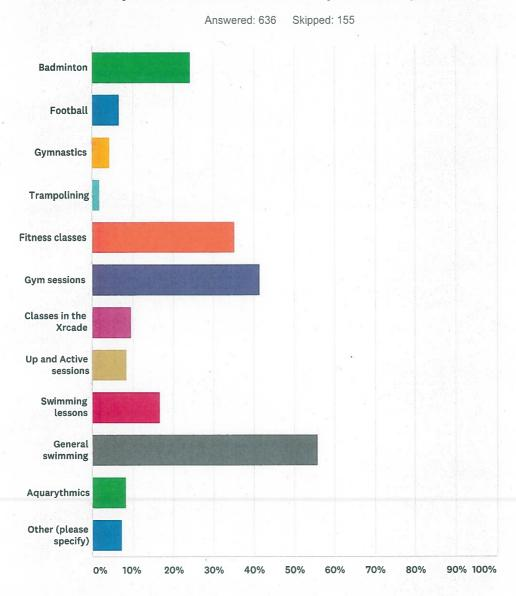
ANSWER CHOICES	RESPONSES	
Yes	83.06%	647
No (If no go to question 7)	16.94%	132
TOTAL		779

# Q5 If yes, what facilities do you use?



ANSWER CHOICES	RESPONSES	
ANSWER CHOICES		
Sports hall	46.32%	302
Gym	47.85%	312
Xrcade	11.20%	73
Swimming pool	67.79%	442
Feelgood Factory	10.12%	66
Total Respondents: 652		

### Q6 If yes, what activities do you take part in?



ANSWER CHOICES	RESPONSES	
Badminton	24.21%	154
Football	6.60%	42
Gymnastics	4.40%	28
Trampolining	1.89%	12
Fitness classes	35.06%	223
Gym sessions	41.51%	264
Classes in the Xrcade	9.59%	61
Up and Active sessions	8.65%	55

### PENDLE LEISURE CENTRE REDEVELOPMENT CONSULTATION

SurveyMonkey

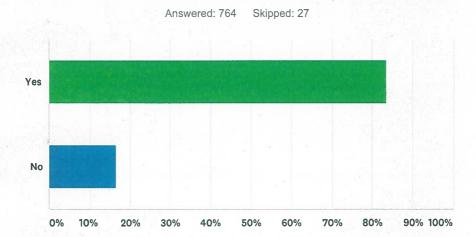
Swimming lessons	16.67%	106
General swimming	55.82%	355
Aquarythmics	8.33%	53
Other (please specify)	7.23%	46
Total Respondents: 636		

# Q7 If you answered no to question 4, please indicate why you do not use Pendle Leisure Centre

Answered: 136 Skipped: 655

Appendix 2

# Q8 Do you think Pendle Leisure Centre would benefit from significant investment/ improvement?



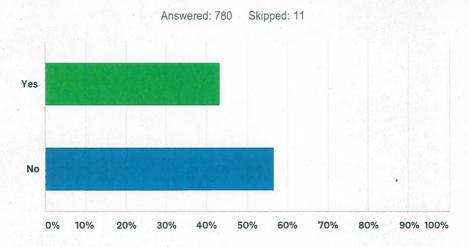
ANSWER CHOICES	RESPONSES	
Yes	83.51%	638
No	16.49%	126
TOTAL		764

# Q9 Do you use other Pendle Leisure Trust facilities? If yes, please list them

Answered: 382 Skipped: 409

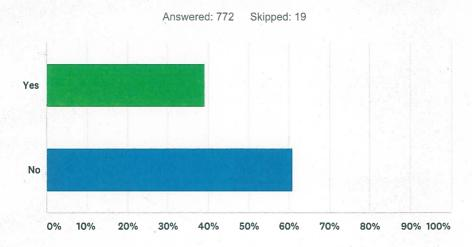
Appendix 3

### Q10 Are you a member of the Trust's Activo membership scheme?



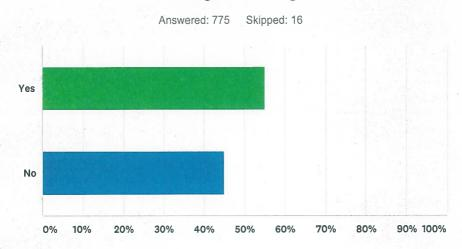
ANSWER CHOICES	RESPONSES	
Yes	43.21%	337
No	56.79%	443
TOTAL		780

# Q11 Do you use other sports facilities which Pendle Leisure Trust does not manage?



ANSWER CHOICES	RESPONSES
Yes	39.12% 302
No	60.88% 470
TOTAL	772

Q12 Do you support Pendle Leisure Trust's preferred option to invest in the centre by converting the sports hall to a soft play facility; creating a brand new, state-of-the-art fitness studio; refurbishment of the dry side changing facilities; refurbishment of Reception; create a food and beverage offering?



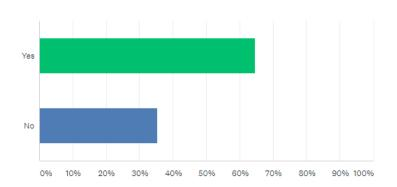
ANSWER CHOI	CES	RESPONSES	
Yes		55.10%	427
No	William William Control	44.90%	348
TOTAL			775

# Question 12 Filtered by Age Group

Do you support Pendle Leisure Trust's preferred option to invest in the centre by converting the sports hall to a soft play facility; creating a brand new, state-of-the-art fitness studio; refurbishment of the dry side changing facilities; refurbishment of Reception; create a food and beverage offering?

### 0-18

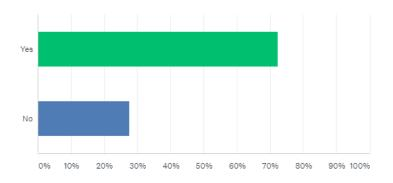
Answered: 17 Skipped: 0



ANSWER CHOICES	▼ RESPONSES	•
▼ Yes	64.71%	11
▼ No	35.29%	6
TOTAL		17

### 19-30

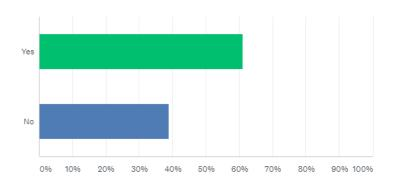
Answered: 141 Skipped: 0



ANSWER CHOICES	▼ RESPONSES	•
▼ Yes	72.34%	102
▼ No	27.66%	39
TOTAL		141

# 31-40

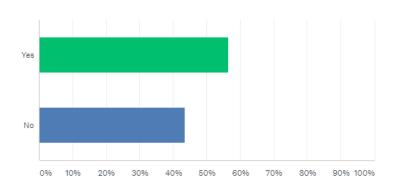
Answered: 185 Skipped: 1



ANSWER CHOICES ▼	RESPONSES	•
▼ Yes	61.08%	113
▼ No	38.92%	72
TOTAL		185

# 41-50

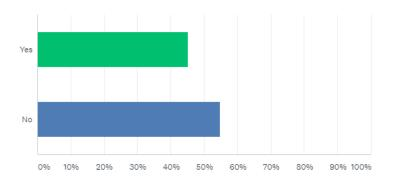
Answered: 145 Skipped: 4



ANSWER CHOICES	•	RESPONSES	•
▼ Yes		56.55%	82
▼ No		43.45%	63
TOTAL			145

# 51-60

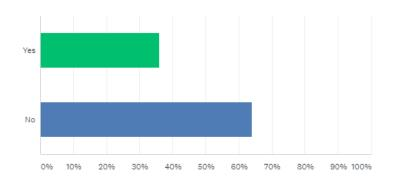
Answered: 106 Skipped: 1



ANSWER CHOICES ▼	RESPONSES	•
▼ Yes	45.28%	48
▼ No	54.72%	58
TOTAL		106

# Over 60

Answered: 167 Skipped: 9



ANSWER CHOICES ▼	RESPONSES	•
▼ Yes	35.93%	60
▼ No	64.07%	107
TOTAL		167

### Q13 Please explain your views to question 12 below:

Answered: 657 Skipped: 134

Appendix 4

Q14 If you answered no to question 12, do you have any alternative proposals for the usage of Pendle Leisure Centre's sports hall? If so, please state what they are and why:

Answered: 313 Skipped: 478

Appendix 5

SurveyMonkey

### Q15 Name (Optional)

Answered: 323 Skipped: 468

### Q16 Telephone number/ email address (Optional)

Answered: 255 Skipped: 536